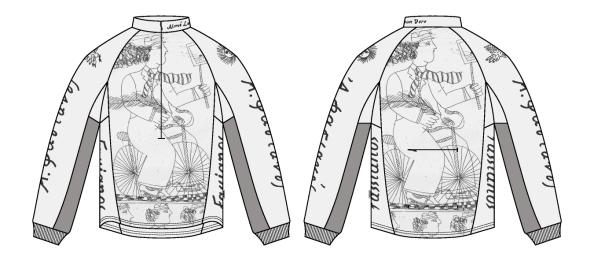


Name LS Poly Cycling Jersey Style No. SS26CT068 Mens Division Category Tees Season Spring/Summer 2026 Year Size Scale M -Sample size XS S M L XL XXL Style Status Development **UN-AVAILABLE** Factory TD Name Anastasiya Created by/Author 4/29/2025

Jeni Fitzgerald

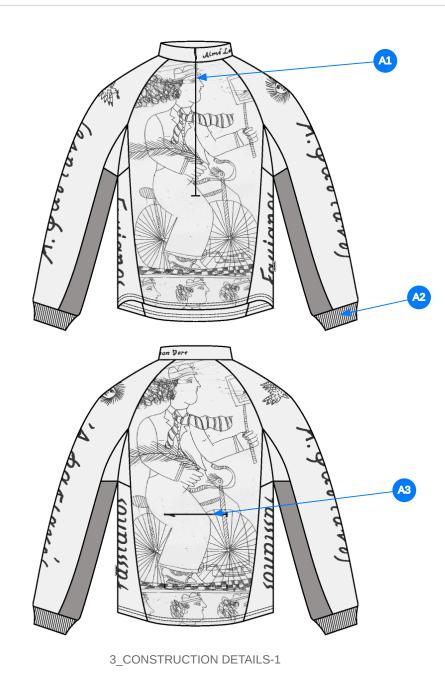
jeni.fitzgerald@aimeleondore.com



1\_B&W-1

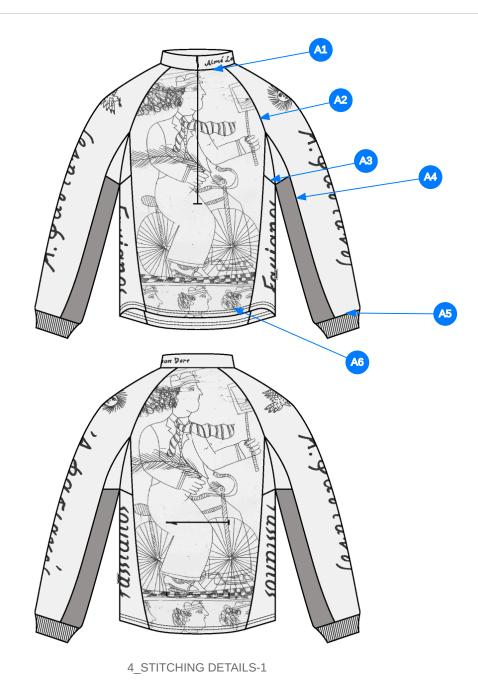


2\_CLR-1



Comments (3)

- HIDDEN ZIPPER @ CF ZIPPER: #3 YKK CLOSED END COIL ZIPPER SLIDER: DADR2A
- 2X2 RIB ON FOLD @ SLEEVE CUFF
- HIDDEN ZIPPER @ BACK POCKET ZIPPER: #3 YKK CLOSED END COIL ZIPPER SLIDER: DADR2A
- 1. dây kéo ấn tại giữa trước dây kéo coil đóng #3 đầu DADR2A
- 2. rib 2x2 tại lai tay
- 3. dây kéo ấn tại túi sau dây kéo coil đóng #3 đầu DADR2A



Comments (6)

- DOUBLED SELF @ NECK SN EDGESTITCH @ SEAM CLEAN THE ZIPPER FACING INTO THE NECK TRIM ADD
  BIB FACING TO HIDE THE ZIPPER TAPE, AND HAVE A
  CLEAN LOOK WHEN ZIPPER IS OPEN
- A2 CLEAN SEAM FINISH @ ARMHOLES
- A3 CLEAN SEAM @ SIDE
- A4 CLEAN SEAM @ ARM PANEL
- A5 CLEAN SEAM @ SLEEVE CUFF
- A6 TURNBACK HEM @ BOTTOM OPENING 1/4" DN COVERSTITCH
- 1. vải chính 2 lớp tại cổ diễu 1 kim tại mép đường may thêm BIB nẹp để ẩn tape dây kéo và trông sạch khi mở dây kéo
- 2. may sạch tại đường may nách
- 3. may sạch tại đường may phối nách
- 4. may sạch tại phối tay dưới
- 5. may sạch tại lai tay
- 6. diễu 2 kim 1/4" tại lai áo, gập đôi vắt sổ mặt trong

## **REFERENCE**



5\_Reference-1

04-29-2025

## Sample Size: M

POINT OF MEASURE	CODE	HOW TO MEASURE	CRITICAL	TYPE	TOLERANCE	M
Front Body Length	S&K01	HPS to bottom edge	true	Full	1/4 in	26 1/2 in
Back Body Length	S&K02	CB neck seam to bottom edge	true	Full	1/4 in	26 1/4 in
Front Neck Drop	S&K04	HPS to neck seam	false	Full	1/8 in	3 1/4 in
Back Neck Drop	S&K05	HPS to neck seam	false	Full	1/8 in	3/4 in
Back Neck Width	S&K06	Seam to seam at back neck, at HPS point	false	Full	1/4 in	7 in
Raglan Shoulder Slope	S&K37	9 1/2" out from CB, at HPS line	false	Full	1/8 in	1 3/4 in
Front Raglan Seam Placement at Neck	S&K38	HPS to raglan seam along the neckline	false	Full	1/8 in	3 in
Back Raglan Seam Placement at Neck	S&K39	HPS to raglan seam along neckline	false	Full	1/8 in	2 1/2 in
CF Zipper Opening Length	S&K494	From neck to bottom edge	false	Full	1/4 in	12 in
Neck Trim Height @ CB	S&K254	Neck Seam to trim edge (before folded)	false	Full	1/8 in	1 3/4 in
Across Front/Across Back Position from HPS	eos7YR		true	Full	0 in	7 in
Across Front	S&K010	Down from HPS, Seam to seam	false	Half	1/4 in	13 1/2 in
Across Back	S&K011	Down from HPS, Seam to Seam	false	Half	1/4 in	14 in
Chest Width	S&K012	1" Below armhole- edge to edge	true	Half	1/4 in	23 in
Bottom Opening Width- At Edge	S&K013	At bottom edge	true	Half	1/4 in	23 in
Bottom Hem Height	S&K014	Bottom edge to stitch line or trim seam	false	Full	1/8 in	3/4 in
Sleeve Length from CB Neck	S&K032	3-point measure from CB Neck to shoulder point to sleeve edge	true	Full	1/2 in	34 in
Armhole Drop	S&K016	Below HPS - measure perpendicular	false	Full	1/4 in	11 3/4 in
Bicep Width	S&K017	1" below armhole- edge to edge	false	Half	1/4 in	8 1/4 in
Forearm Width	S&K350	9" up from sleeve edge	false	Full	1/4 in	6 1/2 in
Sleeve Opening Width- At Seam	S&K034	Width at Seam	false	Half	1/4 in	4 3/4 in
Sleeve Opening Width- At Edge	S&K73	At edge	false	Half	1/4 in	3 3/8 in
Cuff Height	S&K019		false	Full	1/8 in	2 1/2 in
Back Pocket Zipper Length	hdXoLg		true	Full	1/8 in	6 in
Back Pocket Zipper Placement Above Hem Edge	Go5R5D		true	Full	1/8 in	8 in
Back Pocket Zipper Center on Back Body Panel	IQQrKq		true	Full	1/8 in	0 in
Artwork @ Side Panel Centered on Fold	7L007O		true	Full	1/8 in	0 in
Artwork @ Side Panel Placement from Hem Edge	P5TlWa		true	Full	1/8 in	3 in
Artwork @ Sleeve Centered on Sleeve Fold	R8ZPw9		true	Full	1/8 in	0 in
Artwork @ Sleeve Placement from Neck Seam	FtMEUo		true	Full	1/8 in	8 in
Artwork @ WL Collar Centered on Collar Height	ffVbtC		true	Full	1/8 in	0 in
Artwork @ WL Collar Centered on NHPS	RecO4F		true	Full	1/8 in	0 in

04-29-2025

## Development Notes - Anastasiya Zolotova

CREATED ON APR 28, 2025 9:32 PM

SS26CT068 LS Poly Cycling Jersey

Date: 4/28/25

Status: Requesting 1st Proto

TD: Anastasiya

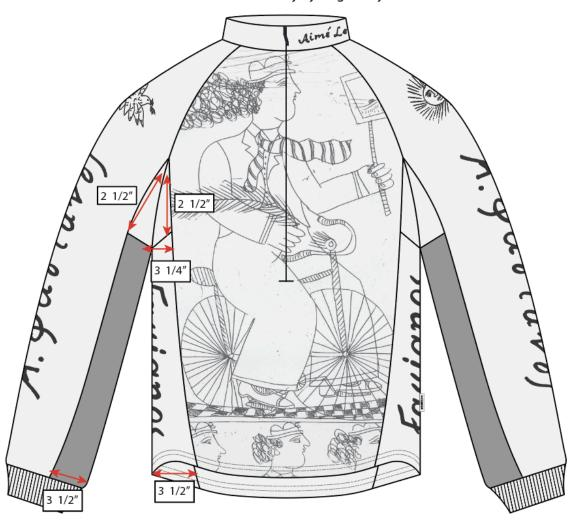
Fit: Please follow measurement page, construction page, and sketch to create 1st proto.

- -See below image for seam placement
- -Please finish back pocket bag with heat seal / bonding to main body fabric to eliminate any seams.
- -Please make front 1/2" shorter than back
- -No side seam on the side panels no loop label do not want artwork at side panel interrupted by seam

fit: tham khảo trang thông số, trang cấu trúc, và sketch để làm mẫu proto

- xem hình bên dưới cho vị trí đường may
- vui lòng hoàn thiện túi sau bằng cách ép seal, liên kết với vải thân chính để loại bỏ đường may
- vui lòng làm mẫu thân trước ngắn hơn thân sau 1/2"
- không có đường may sườn trên btp sườn không có nhãn cờ, hình in trên btp sườn

## SS26CT068 LS Poly Cycling Jersey



Screen Shot 2025-04-28 at 5.45.40 PM.jpg

	COMPONENT	QTY	1. OPROTO			
FABRIC						
1	HM1567 CODE: HM1567 Placement: BODY, PATCH POCKETS, SLEEVES, DOUBLED AT NECK TRIM Supplier: UNAVAILABLE Width: 137CM Weight: 140GSM Country of Origin: VIETNAM		Undefined Price: 0.00			
2	YKK COIL CLOSED END ZIPPER CODE: TBD  Placement: CF ZIPPER, BACK POCKET ZIPPER Supplier: YKK		- Undefined SIZE: 3GG Price: 0.00			
3	YKK Zipper Tape CODE: YKK Placement: CF ZIPPER, BACK POCKET ZIPPER		- Undefined Price: 0.00			
4	YKK DADR2A Zipper Slider CODE: DADR2A Placement: CF ZIPPER, BACK POCKET ZIPPER Supplier: YKK		- Undefined Price: 0.00			
5	IN DEV CODE: TBD Placement: SLEEVE CUFF TRIM Notes: 2X2 RIB, DOUBLED		- IN DEV Price: 0.00			
6	ARTWORK CODE: AS CORRESPONDING FILE Placement: AOP Notes: FOLLOW ARTWORK FILE AND POM Supplier: Factory Sourced		- ARTWORK Price: 0.00			
LABEL AND TRIM PACKAGE						
	Components 6 Total 0.0					