


Seasonal Uniform Hoodie Name SS25CH000 Style No. Division Mens Category Sweatshirts Spring/Summer Season 2025 Year M -Sample size Size Scale XS S M L XL XXL **UN-AVAILABLE** Factory Designer Name Lonz TD Name Anastasiya Created by/Author 4/18/2024

Genny Mayden

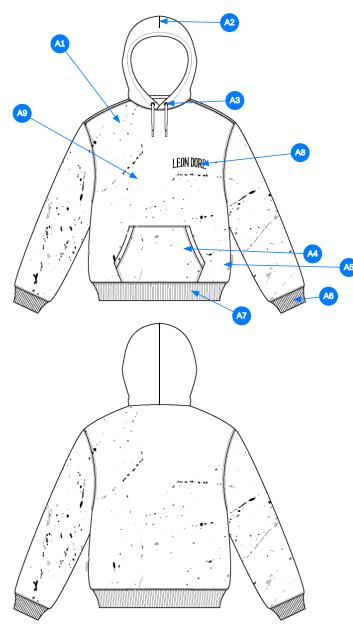
genny@aimeleondore.com

Seasonal Uniform Hoodie



1_B&W-1

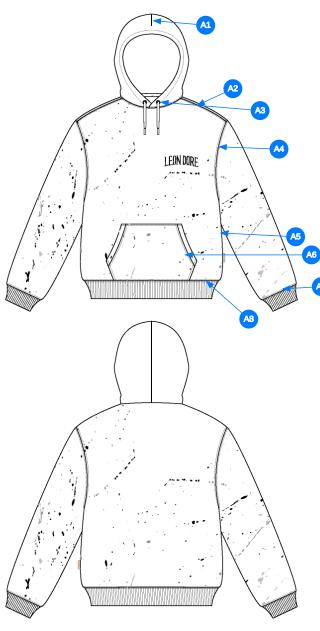




3_Construction Details-1

Comments (9)

- GARMENT DYE GARMENT SEE FOLLOWING PAGES FOR WASH REFERENCE
- DART @ HOOD
- METAL EYELETS W/ DRAWCORD @ HOOD ROUND BRAIDED DRAWCORDS W/ PLASTIC AGLET
- KANGAROO POCKET @ FRONT BODY
- ALD WOVEN LABEL @ SIDE SEAM
- 1X1 RIB DOUBLED @ SLEEVE CUFFS
- 1X1 RIB DOUBLED @ SLEEVE CUFFS
- ARTWORK @ WL CHEST
- PAINT SPLATTER @ BODY & SLEEVES



4_Stitching Details-1

Comments (8)

- A1 DART @ HOOD
- STRADDLE STITCH @ SHOULDER SEAM
- STRADDLE STITCH @ NECK
- STRADDLE STITCH @ ARMHOLE
- CLEAN SEAM FINISH @ SIDE SEAM
- 1/8" SN TS @ POCKET APPLIES TO TOP AND BOTTOM EDGES 1/4" DN TS @ OPENINGS
- STRADDLE STITCH @ SLEEVE CUFF
- STRADDLE STITCH @ BOTTOM HEM

INTENDED WASH EFFECT - LOOKING FOR A SUBTLE FADE



Wash Reference-1

Sample Size: M

POINT OF MEASURE	CODE	HOW TO MEASURE	CRITICAL	TYPE	TOLERANCE	М
Front Body Length	S&K01	HPS to bottom edge	true	Full	1/2 in	27 in
Back Body Length	S&K02	CB neck seam to bottom edge	true	Full	1/2 in	26 1/4 in
Shoulder Slope	S&K08	Shoulder point perpendicular to HPS	false	Full	1/4 in	2 1/2 in
Front Neck Drop	S&K04	HPS to neck seam	false	Full	1/8 in	3 1/2 in
Back Neck Drop	S&K05	HPS to neck seam	false	Full	1/8 in	3/4 in
Back Neck Width	S&K06	Seam to seam at back neck, at HPS point	false	Full	1/4 in	9 in
Minimum Neck Stretch	S&K199		true	Half	0 in	11 1/2 in
Across Shoulder Width- Seam to seam	S&K259	Seam to Seam	false	Full	1/4 in	22 1/2 in
Across Front	S&K010	7" dwn from HPS, Seam to seam	false	Half	3/8 in	20 1/2 in
Across Back	S&K011	7" dwn from HPS, Seam to Seam	false	Half	3/8 in	21 in
Chest Width	S&K012	1" Below armhole- edge to edge	true	Half	1/2 in	22 1/2 in
Bottom Opening Width- At Seam	S&K108	Straight with seam relaxed	true	Half	1/2 in	19 in
Bottom Opening Width- At Edge	S&K013	At bottom edge	true	Half	1/2 in	17 in
Bottom Hem Height	S&K014	Bottom edge to stitch line or trim seam	false	Full	1/8 in	2 1/2 in
Sleeve Length from CB Neck	S&K032	3-point measure from CB Neck to shoulder point to sleeve edge	true	Full	1/2 in	35 in
Armhole Drop	S&K016	Below HPS - measure perpendicular	false	Full	1/4 in	13 in
Bicep Width	S&K017	1" below armhole- edge to edge	false	Half	1/4 in	10 1/4 in
Forearm Width	S&K033	9" up from sleeve cuff edge	false	Half	1/4 in	7 1/2 in
Sleeve Opening Width- At Seam	S&K034	Width at Seam	false	Half	1/4 in	4 3/4 in
Sleeve Opening Width- At Edge	S&K73	At edge	false	Half	1/4 in	3 3/4 in
Sleeve Cuff Height	S&K36	Cuff edge to seam	false	Full	1/8 in	2 1/2 in
Hood Height at CF	S&K40	From neck seam to top edge	false	Half	3/8 in	15 in
Hood Height at HPS	S&K170		false	Full	1/8 in	13 1/2 in
Hood Width 6" Below Top Edge	S&K41	Straight from CF edge to CB seam- 6" down	false	Half	3/8 in	10 1/2 in
Exposed Drawcord Length	JHqvA4		false	Full	1/2 in	10 in
Hood Overlap Width at CF Neck	S&K174		false	Full	1/8 in	1 in
Hood Tunnel Height	S&K183		false	Full	1/8 in	1 in
Drawcord Opening Placement up from Neck Seam	S&K212		false	Full	1/8 in	1 1/2 in
Kangaroo Pocket Height At Center	S&K44	Height at center	false	Full	1/4 in	8 1/2 in
Kangaroo Pocket Height at Sides	S&K384		false	Full	1/8 in	3 in
Kangaroo Pocket Width at Top Edge	S&K45	Width at top edge	false	Full	1/4 in	9 1/2 in
Kangaroo Pocket Width at Bottom	S&K46	Width at Bottom Edge	false	Full	1/4 in	13 in
Pocket Hem Height	S&K97	Height of pocket rib or trim	false	Full	1/8 in	3/4 in
Loop Label Placement at Sideseam	S&K023	Bottom edge to bottom of loop label, at the WL side seam	false	Full	1/8 in	7 in
WL Chest Logo Placement from HPS	S&K416	To Logo Top Edge	true	Full	1/8 in	7 in
WL Chest Logo Placement from CF Line	S&K417	To Logo Edge	false	Full	1/8 in	1 7/8 in

Mens, Sweatshirts, Spring/Summer, 2025

Development Notes - Anastasiya Zolotova

CREATED ON APR 18, 2024 7:50 PM

SS25CH000 Seasonal Uniform Hoodie

Date: 4/18/24

Status: Requesting 1st Proto

TD: Anastasiya

Fit: Please follow pattern of FW24CH001 Washed Unisphere Hoodie w/updated artwork.

	THUMBNAIL	COMPONENT	QТY				
FABRIC							
1	*	UA Loop Back Heavy Fleece CODE: C2300234 French Terry Placement: BODY / PATCH POCKET Notes: SUN FADE AS REFERENCE PHOTO. SPLATTER PRINT Supplier: UNAVAILABLE Weight: 560gsm					
2	*	UA 2x2 Terry Rib CODE: C2300246 Placement: CUFFS, HEM Supplier: UNAVAILABLE					
3	*	EY-GOLD1 CODE: UA Gold Generic Eyeletes Placement: DRAWCORD EXIT Supplier: UNAVAILABLE					
4	*	SS24-CRDW CODE: UA Cotton Round Drawcord Placement: DRAWCORD TUNNEL Notes: PLASTIC AGLET Supplier: UNAVAILABLE					
5	*	HERRINGBONE TAPE CODE: TBD Placement: STRADDLED OVER BACK NECK SEAM F/ SH TO SH Supplier: Factory Sourced	1				
6	FOLD AWE 1259 2595 1002 WITH 1500 1000 1000 1000 1000 1000 1000 100	ALD Woven Loop Label CODE: ALD-ML02 Placement: WL SIDE SEAM Notes: FOLLOW POM Supplier: Colonial					
7	*	ARTWORK CODE: AS CORRESPONDING FILE Placement: WL CHEST Notes: FOLLOW ARTWORK AND POM Supplier: Factory Sourced					
8	*	ARTWORK CODE: AS CORRESPONDING FILE Placement: ALL OVER BODY Notes: SPLATTER PRINT Supplier: Factory Sourced					
	TRIM PACKAGE						
9	GIMP FROM TOMP	ALD Woven Main Label W/ Size CODE: ALD-ML03 Placement: INTERIOR CENTER BACK NECK Supplier: Colonial Country of Origin: CHINA	1 Piece				
10		ALD Hangtag CODE: ALD-T06P Placement: WEARER'S LEFT ARMHOLE ABOVE SIDE SEAM Supplier: Colonial Country of Origin: CHINA	1 Piece				

	THUMBNAIL	COMPONENT	QTY			
11	*	ALD Branded Polybag - 15" X 18" (RECYCLED) CODE: ALD-PB02-R Supplier: Colonial Country of Origin: CHINA	1 Piece			
12	PRAD ON NOAD TO SEE THE PROPERTY OF THE PROPER	ALD Woven Care + Content + COO Label CODE: ALD-COO-XXX Placement: INTERIOR WEARER'S LEFT SIDE SEAM, 5" ABOVE BODY HEM Supplier: Colonial Country of Origin: CHINA	1 Piece			
13	*	UPC Sticker CODE: UPC Placement: POLY BAG; BACK SIDE, UPPER RIGHT HAND CORNER Supplier: Factory Sourced	1			
Components 13						