



Diễu 2K 1/8" tại lai áo và lai tay Cổ mock neck - có hình in tại bên ngoài lá cổ ở bên phải cổ áo. Hình in thân trước


STYLE #	EN0325WT02	STYLE NAME	MOCKNECK BOXY TEE	CATEGORY	CREWNECK	SKETCH
SEASON	AUSTRALIA 2025	XF	1/15/25	FABRIC DESCRIPTION	190 GSM SINGLE JERSEY	
FACTORY	UA	STAGE	PRODUCTION	FABRIC CONTENT	100% COTTON	
SIZE RANGE	XS-XXL	SAMPLE SIZE	SMALL	TP BY:	ET	

ARTWORK

#### **COLLAR PRINT**



#### WR'S LEFT CHEST PRINT



#### **COLOR STANDARDS:**



**PANTONE®** 6054 C

PRINT: PINK (PANTONE PMS 6054 C)

STYLE #	EN0325WT02	STYLE NAME	MOCKNECK BOXY TEE	CATEGORY	CREWNECK	SKETCH
SEASON	AUSTRALIA 2025	XF	1/15/25	FABRIC DESCRIPTION	190 GSM SINGLE JERSEY	
FACTORY	UA	STAGE	PRODUCTION	FABRIC CONTENT	100% COTTON	
SIZE RANGE	XS-XXL	SAMPLE SIZE	SMALL	TP BY:	ET	

REFERENCE



#### **REFERENCE FOR BOXY MOCKNECK SILHOUETTE & PRINT PLACEMENT**


ST	YLE #	E # EN0325WT02 STYLE NAME			MOCKNECK BO	KY TEE	CA	CATEGORY		CREWNECK		SKETCH
SEA	SON AUSTRALIA 2025 XF			1/15/25 <b>FABRIC</b>		FABRIC	DESCRIPTION		190 GSM SINGLE JERSEY			
FAC	TORY	RY UA STAGE			PRODUCTION		FABRI	FABRIC CONTENT		100% COTTON		
SIZE	RANGE XS-XXL SAMPLE SIZE			=	SMALL		•	TP BY:		ET		
						I						
STAGE		THÔNG SỐ			SIZE	S			PROTO	PROTO	PRODUCTION	۷
									09.30.24	10.29.24	10.31.24	1
POM	DESCRIPT	ION						TOL +/-	REQUEST	SAMPLE	REQUEST	
1	CF FROM HPS TO HEM			DÀI /	ÁO THÂN TRƯỚC T	Ù CAO VAI I	ĐẾN LẠI	1/2	20	20 3/8	20	
2	MOCKNECK COLLAR HEIGHT (FROM HPS TO EDGE)			CAO CỔ ÁO MOCK NECK (TỪ CAO VAI ĐẾN MÉP CỔ)				1/8	2	2 17/8 17		
3	NECK WIDTH (SEAM TO SEAM)			NGANG CỔ ( TỪ ĐM ĐẾN ĐM)				1/2	7	6 5/8	6	<b>_</b>
4	FRONT NECK DROP (HPS TO SEAM)			HẠ CỎ TRƯỚC TỪ CAO VAI ĐẾN ĐM				1/4	2 1 7/8		2	<b>-</b>
5	BACK NECK DROP (HPS TO SEAM)			HẠ CỔ SAU TỪ CAO VAI ĐẾN ĐM			1/8	3/4	1	1		
6	ACROSS S	ACROSS SHOULDER (SEAM TO SEAM)		NGANG VAI ( TỪ ĐM ĐẾN ĐM)			1/2	17 3/8	16 3/4	16 3/4		
7	ACROSS F	ACROSS FRONT (4 1/2" DOWN FROM HPS)		NGANG NGỰC ( 4 1/2" TỪ CAO VAI)			1/2	15 3/4	15 3/8	15 3/8		
8	CHEST (1"	BELOW ARMHOLE)			NGANG NGỰC ( D		")	1/2	19	18 3/4	18 3/4	
9	BOTTOM O	PENING (AT EDGE)		NGANG LAI TẠI MÉP			1/2	20	19 3/8	19 3/8		
10	ARMHOLE	(STRAIGHT)		NÁCH ĐO THẦNG			3/8	8 1/4	9	9		
11	SLEEVE LE	NGTH FROM SHOULDER S	SEAM	DÀI TAY TỪ ĐẦU VAI			1/2	9	9 3/8	9 3/8		
12	BICEP (1" E	ELOW ARMHOLE)		BẤP TAY ( 1" DƯỚI NÁCH)			1/4	8	7 3/4	7 3/4	<b>_</b>	
13	SLEEVE OPENING (AT EDGE)			CỬA TAY TẠI MÉP			1/4	7	6 3/4	6 3/4		
14	SLEEVE HEM HEIGHT			CAO LAI TAY				1/4	1/2	1/2	1/2	
15	HEM HEIGH	Т	_		CAO LA	IÁO		1/4	1/2	1/2	1/2	

STYLE #	EN0325WT02	STYLE NAME	MOCKNECK BOXY TEE	CATEGORY	CREWNECK	SKETCH
SEASON	AUSTRALIA 2025	XF	1/15/25	FABRIC DESCRIPTION	190 GSM SINGLE JERSEY	
FACTORY	UA	STAGE	PRODUCTION	FABRIC CONTENT	100% COTTON	
SIZE RANGE	XS-XXL	SAMPLE SIZE	SMALL	TP BY:	ET	

#### COLORWAY

Print: Pink Pantone PMS 6054 C
-----------------------------------

PANTONE® 19-3932 TCX Naval Academy **PANTONE**<sup>®</sup> 6054 C



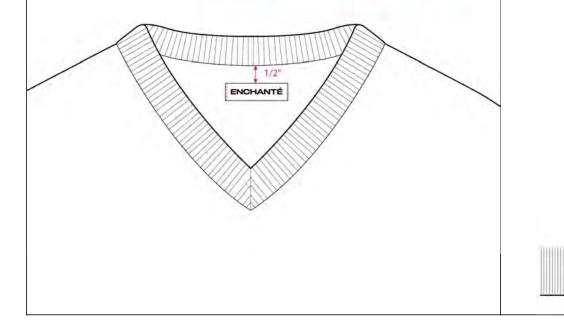
		Rener .										
ST	/LE #	EN0325	5WT02 STY	LE NAME	MOCI	KNECK BOX	Y TEE	CATEGORY	CREW	/NECK	sĸ	ЕТСН
SE/	ASON	AUSTRAI	_IA 2025	XF		7/31/24		FABRIC DESCRIPTION	190 GSM SIN	GLE JERSEY	2	
FAC	TORY	U	A 5	TAGE	F	RODUCTIO	N	FABRIC CONTENT	100% C	OTTON		
SIZE	RANGE	XS->	XL SAN	IPLE SIZE		SMALL		TP BY:	E	T		
SELF			L	СОМВО				LINING	I			
CUTTING DIRE	CTION			CUTTING DIRE	CTION			CUTTING DIRE	CTION			
PLACEMENT				PLACEMENT				PLACEMENT				
TREATMENT				TREATMENT				TREATMENT				
SAMPLE NOTES	/ CALLOUTS								1	2	3	4
								COLOR NAME	Navy			
								COLOR #	Pantone 19-3932 TCX Naval Academy			
			CUTTIN	G MATERIAL(S)						COLOR OF	MATERIAL	
ITEM	CONTENT	ARTICLE #	DESCRIPTION	SUPPLIER	WIDTH	YIELD	UOM	PLACEMENT	1	2	3	4
SELF	100% COTTON		Single Jersey 190 GSM	UA	180cm			Bodice, Sleeves, Mockneck Collar	Navy (DTM Pantone 19-3932 TCX)			
COMBO A												
COMBO B												
FUSE												
	•	•	•	TRIM(S)						COLOR	OF TRIM	
ITEM	IMAGE	ARTICLE #	DESCRIPTION	SUPPLIER	SIZE	QUANTITY	UOM	PLACEMENT	1	2	3	4
PRINT A		Factory Sourced	Screen Print - Enchanté	Factory Sourced				Wearer's Right Mockneck Collar	Pink (Pantone PMS 6054 C)			
PRINT B		Factory Sourced	Screen Print - Flag	Factory Sourced				Wearer's Left Chest	Pink (Pantone PMS 6054 C)			
THREAD		Factory Sourced	Thread	Factory Sourced				All Sewing / Topstitching	DTM Navy			
										COLOR		
ITEM	IMAGE	ARTICLE #	DESCRIPTION	GTAGS + PACKAGIN	SIZE	QUANTITY	UOM	PLACEMENT	1	2	3	4
LABEL	IWAGE	TBC	Enchante Woven Label	TBC	TBC		Units	1 x CB Neck	1	<u> </u>	3	4
LABEL		твс	Enchante Care Label - Alpha	Factory Sourced	твс	1	Units	1 x Wearer's Left SS (See Label Guide)				
PACKAGING			Poly Bag - Updated Logo	Factory Sourced		1	Units					
PACKAGING			Barcode Sticker	Factory Sourced		1	Units					

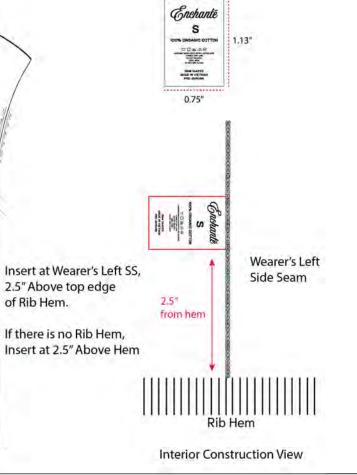
STYLE #	EN0325WT02	STYLE NAME	MOCKNECK BOXY TEE	CATEGORY	CREWNECK	SKETCH		
SEASON	AUSTRALIA 2025	RALIA 2025 XF		FABRIC DESCRIPTION	190 GSM SINGLE JERSEY			
FACTORY	UA	STAGE	PRODUCTION	FABRIC CONTENT	100% COTTON			
SIZE RANGE	XS-XXL	SAMPLE SIZE	SMALL	SMALL TP BY:				
ABEL GUIDE		· · · · · · · · · · · · · · · · · · ·		•	•			
OTES:								
	MAIN LABEL PLACEME	ENT		CARE LABEL PLACEMENT				
ENCHANTÉ	Label should be sti garment on both s INSIDE EDGE OF FC (Stitch should NOT	ides of label at	pel)		Concentration S Concentration	₩ 1.13°		

 記 間 間 の

2.5"

Top thread- DTM to label, Bobbin - DTM to Self





STYLE #	EN0325WT02 STYLE NAME MOCKNECK BOXY TEE CATEGORY		CATEGORY	CREWNECK	SKETCH	
SEASON	AUSTRALIA 2025	XF	1/15/25	FABRIC DESCRIPTION	190 GSM SINGLE JERSEY	
FACTORY	UA	STAGE	PRODUCTION	FABRIC CONTENT	100% COTTON	
SIZE RANGE	XS-XXL	SAMPLE SIZE	SMALL	ТР ВҮ:	ET	
GO BTS AT LENGT	BODY WIDTH & DROP - CI FEELS A	AT NECK CF NECK JRRENTLY BIT TOO			IS IT POSSIBLE TO ELIM COLLAR SEAM SO THAT	INATE WR'S RIGHT THE "ENCHANTE"

#### PROTO FIT COMMENTS (10.31.24)

- PLS GO BACK TO SPEC AT BODY LENGTH FOR A MORE CROPPED EFFECT

- PLS GO BACK TO SPEC AT NECK WIDTH AND NECK DROP - CURRENT SAMPLE FEELS A BIT TIGHT AT THE NECK AND WAS A BIT HARD TO GET ON

- IS IT POSSIBLE TO DO ONLY 1 SEAM AT THE MOCKNECK COLLAR - WITH NO SEAM AT WEARER'S RIGHT COLLAR SO THAT THERE IS NO BREAK IN THE MIDDLE OF THE PRINT?

- PP SPRAY ON THIS SAMPLE LOOKS GREAT - PROCEED WITH PP SPRAY IN THIS STYLE ONLY

- PLS APPLY ABOVE CORRECTIONS & PROCEED INTO BULK

Điều chỉnh dài áo để áo crop top

Điều chỉnh ngang cổ và hạ cổ - vòng cổ theo mẫu proto hơi chật và khó mặc

Có cách nào điều chỉnh chỉ ráp bo cổ tại 1 điểm thay vì 2 điểm như mẫu proto để hình in không bị tách ở giữa

Duyệt hiệu ứng PP SPRAY trên áo proto

Điều chỉnh và tiến hành sản xuất.